NVTC Executive Committee Meeting September 3, 2020

The meeting will start momentarily.

Meeting materials available at <u>www.novatransit.org</u>





KATIE CRISTOL NVTC CHAIR ARUNGTON COUNTY



CANEK AGUIRRE NVTC VICE CHAIR CITY OF ALEXANDRIA



JEFFRET MCKAT NVTC SECRETARY-TREASURER FAIRFAX COUNTY



MATT LETOURNEAU NYTC APPOINTEE TO THE WMATA BOARD OF DIRECTORS LOUDOUN COUNTY



PAUL SMEDBERG COMMONWEALTH APPOINTEE TO THE WMATA BOARD OF DIRECTORS



DAVID MEYER CITY OF FAIRFAX



**EILEEN FILLER-CORN** SPEAKER OF THE HOUSE



DAVE SNYDER CITY OF FALLS CHURCH



# **NVTC Executive Committee September 3, 2020 Meeting Agenda**

- 1. Summary of the March 5, 2020 Executive Committee Meeting
- 2. Review of the September 3, 2020 NVTC Agenda
- 3. State of Northern Virginia Transit Service and Revenues
- 4. Upcoming Commission Activities
- 5. Closed Session







## 1. Summary of the March 5, 2020 Executive Committee Meeting

# 2. Review of the September 3, 2020 NVTC Agenda





# The State of Public Transportation in Northern Virginia

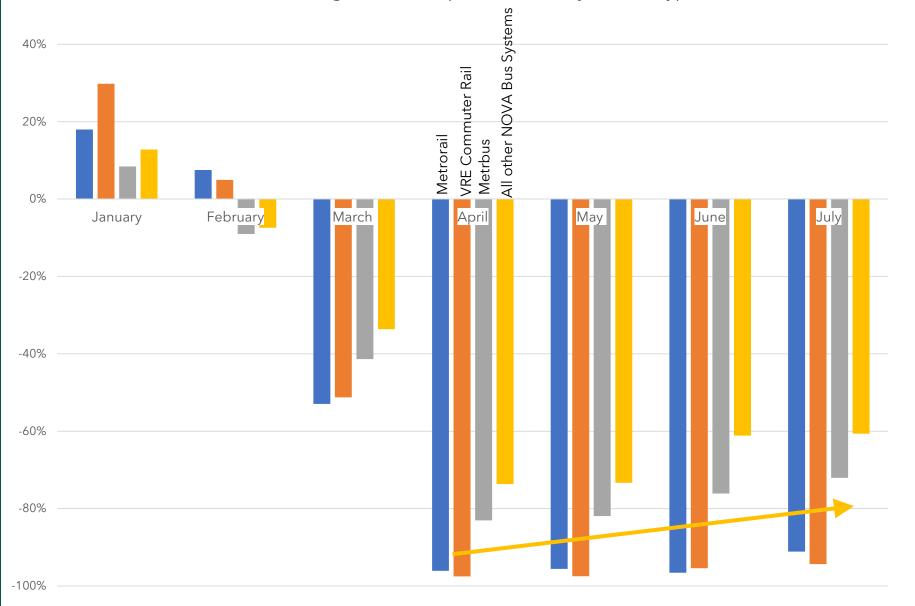
Kate Mattice Executive Director

**Scott Kalkwarf** Director of Finance and Administration Early in 2020, NOVA transit ridership was trending above 2019.

Stay-at-home orders affected ridership on all transit services, but not equally.

> www.novatransit.org @novatransit

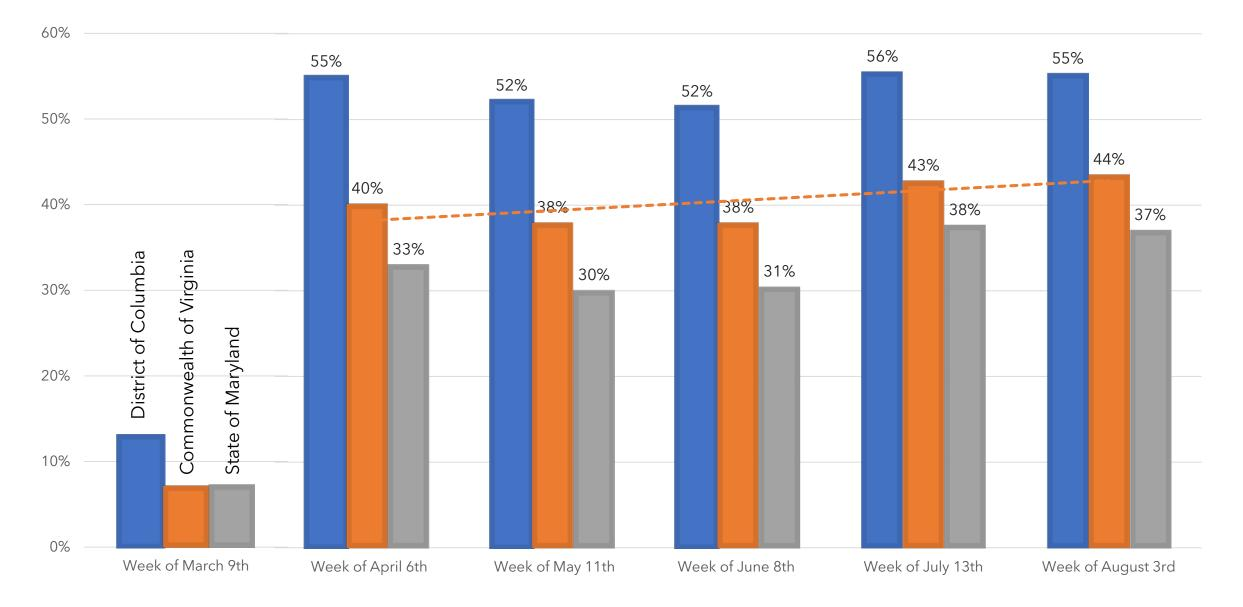
#### Percent Change in Ridership 2019-2020, by Service Type



Source: Department of Rail and Public Transportation <a href="https://olga.drpt.virginia.gov">https://olga.drpt.virginia.gov</a>



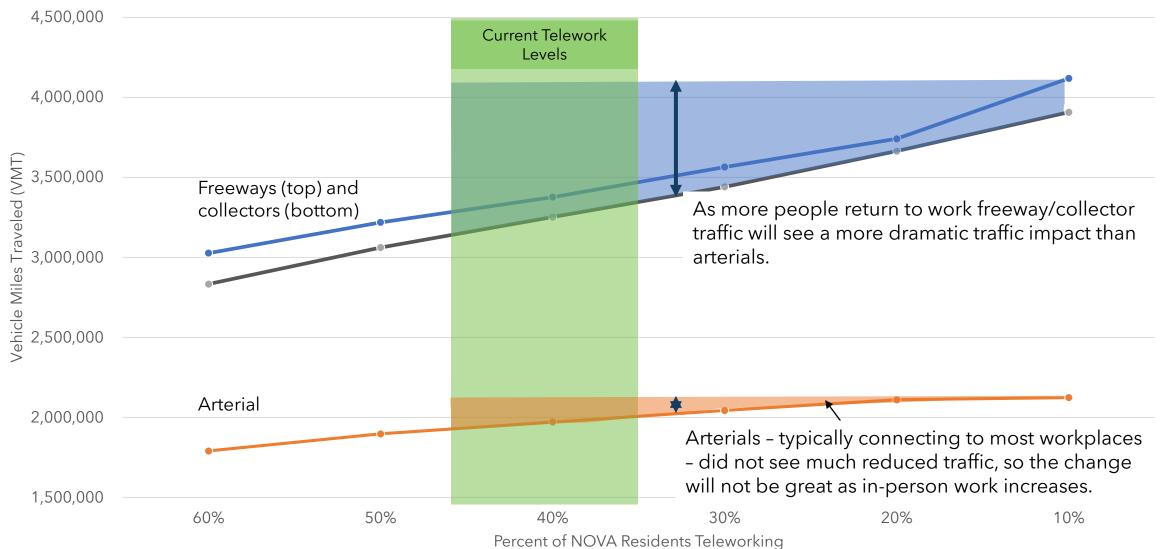
#### **Working from Home Trends**





### Level of Telework does affect NOVA Roadways differently

Sensitivity Test Results for Northern Virginia Morning Peak Period Vehicle Miles Traveled (VMT)

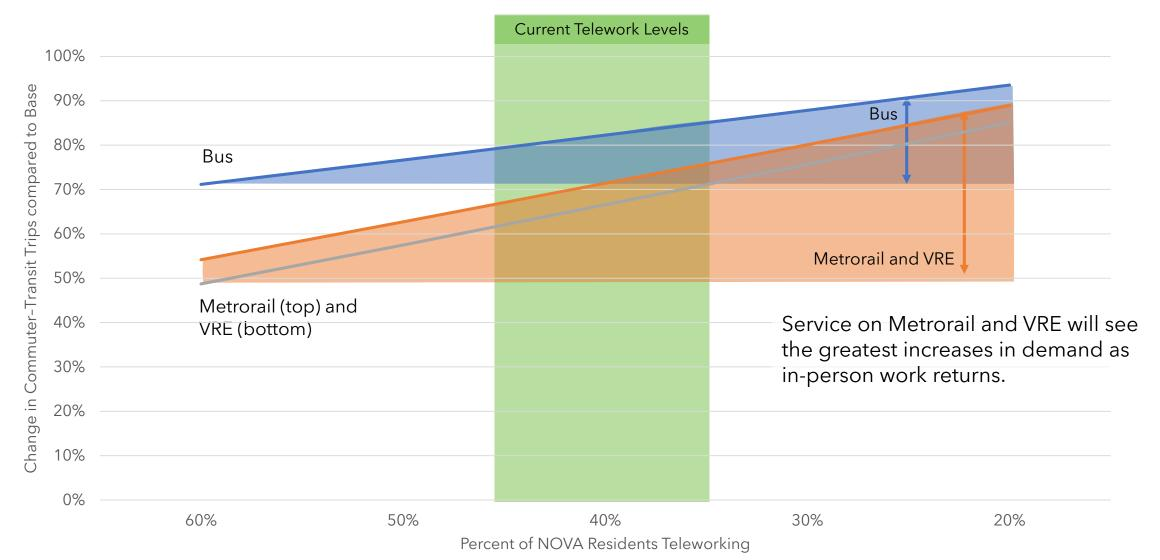


Source: MWCOG/TPB Version 2.3 Travel Demand Forecast Model

Northern Virginia Transportation Commission 8

### Which can translate into different impact by transit type

Percent Change in Northern Virginia Commute Transit Trips by Type, Compared to Base



Source: NVTC Analysis based upon MWCOG/TPB Version 2.3 Travel Demand Forecast Model

Northern Virginia Transportation Commission 9





# **NVTC Revenue Sources**

Revenue through NVTC

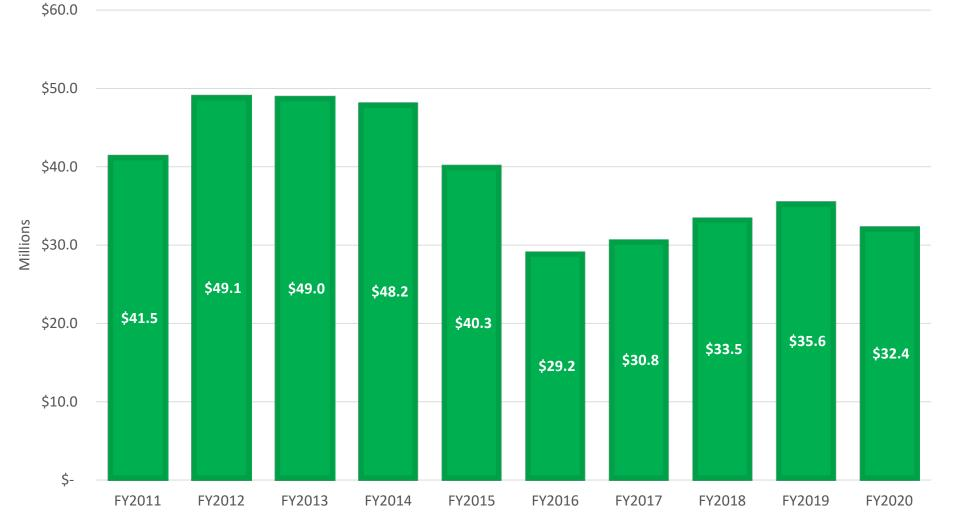
- Regional Motor Fuels Tax
- DRPT Capital and Operating Assistance
- Commuter Choice I-66
- Commuter Choice I-395/95
- NVTC General and Administrative Budget

Revenue Direct to WMATA

- DRPT WMATA Capital Fund Dedicated Funding
- DRPT PRIIA Match

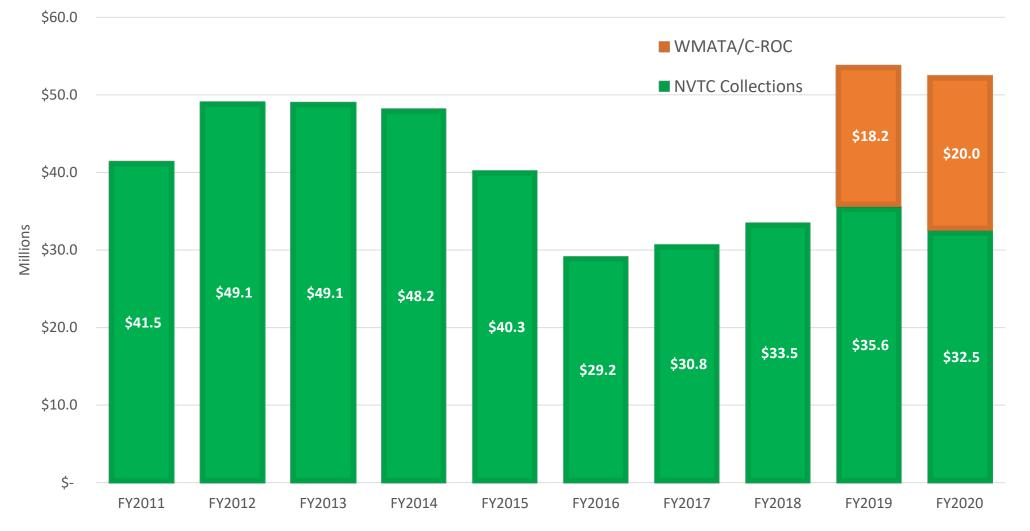


NVTC Collections by Fiscal Year



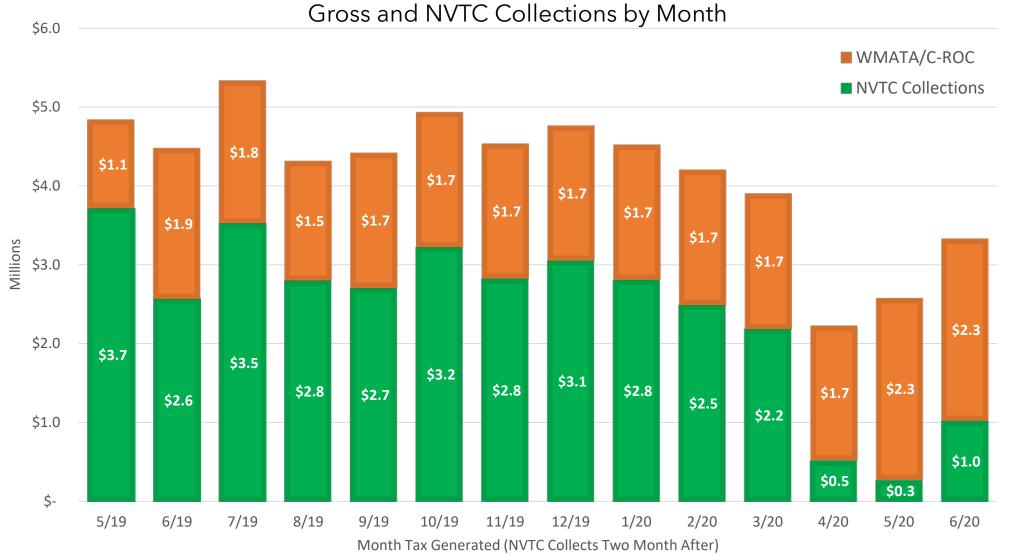


#### Gross and NVTC Collections by Fiscal Year



Source: NVTC/Department of Motor Vehicles





Source: NVTC / DMV



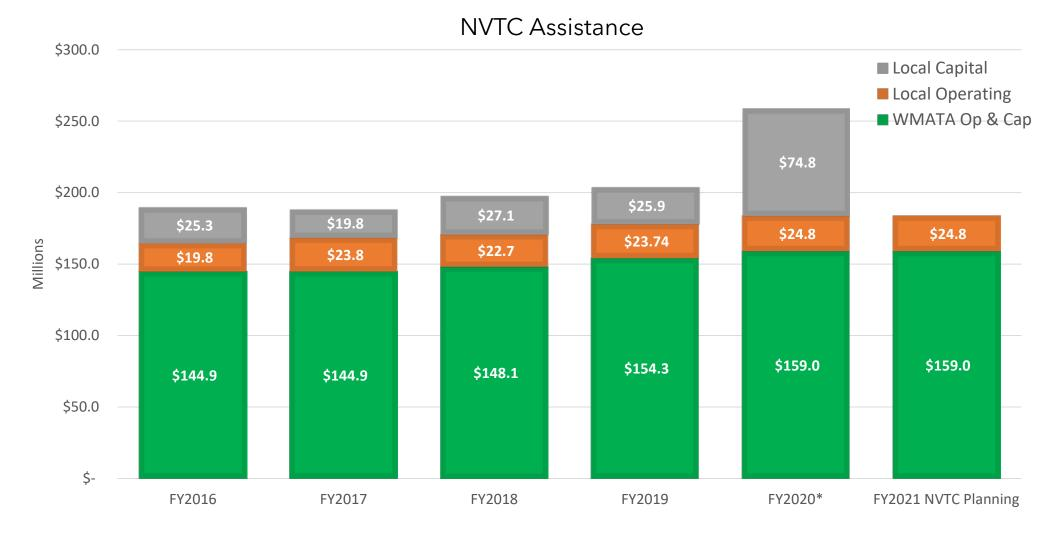


- DMV does not prepare revenue projections of the regional motor fuels tax
- Assuming state-wide motor fuels tax revenue projections can be applied to the NVTC regional tax, gross revenue would decrease by about \$6 million
- Withholding for WMATA & C-ROC Funds:

	FY2020	FY2021	
WMATA Capital Fund	\$ 14.4	\$ 22.2	
VRE C-ROC Fund	5.6	5.6	
	\$ 20.0	\$ 27.8	



#### **DRPT Capital and Operating Assistance**



\*Table does not include \$2.9M in FY2020 supplemental crisis funding for local operations Source: NVTC / DRPT SYIP



#### DRPT Capital and Operating Assistance

#### Official and Interim Standard Commonwealth Transportation Fund Forecasts

		Fiscal Year 2021			Growth over FY20	
	_	Official	Interim	Change	Official	Interim
Motor Fuels Taxes (1)	\$	1,124.6 \$	1,010.4 \$	(114.2)	29.8 %	16.6 %
Priority Transportation Fund (2)		197.6	181.4	(16.2)	7.6	-1.2
Motor Vehicles Sales Tax (3)		1,038.9	929.9	(109.0)	4.6	-6.3
Retail Sales Tax		1,183.0	1,021.6	(161.4)	5.2	-9.1
Motor Vehicle License Fees		223.5	223.5	0.0	-17.5	-17.5
All Other Revenue	-	186.9	186.9	0.0	11.4	11.4
Total (4)	\$	3,954.5 <b>\$</b>	3,553.7 \$	(400.8)	9.7 %	-1.4 %

		Fiscal Year 2022			Growth over FY21	
	-	Official	Interim	Change	Official	Interim
Motor Fuels Taxes (1)	\$	1,371.5 \$	1,255.6 \$	(115.9)	22.0 %	24.3 %
Priority Transportation Fund (2)		205.9	205.9	0.0	4.2	13.5
Motor Vehicles Sales Tax (3)		1,062.1	981.0	(81.1)	2.2	5.5
Retail Sales Tax		1,202.1	1,050.2	(151.9)	1.6	2.8
Motor Vehicle License Fees		224.9	224.9	0.0	0.6	0.6
All Other Revenue	-	197.0	197.0	0.0	5.4	5.4
Total (4)	\$	4,263.5 \$	3,914.6 \$	(348.9)	7.8 %	10.2 %

#### Notes:

Includes aviation and road tax

(2) Insurance premiums tax

(3) Includes rental tax

(4) Total state taxes and fees.

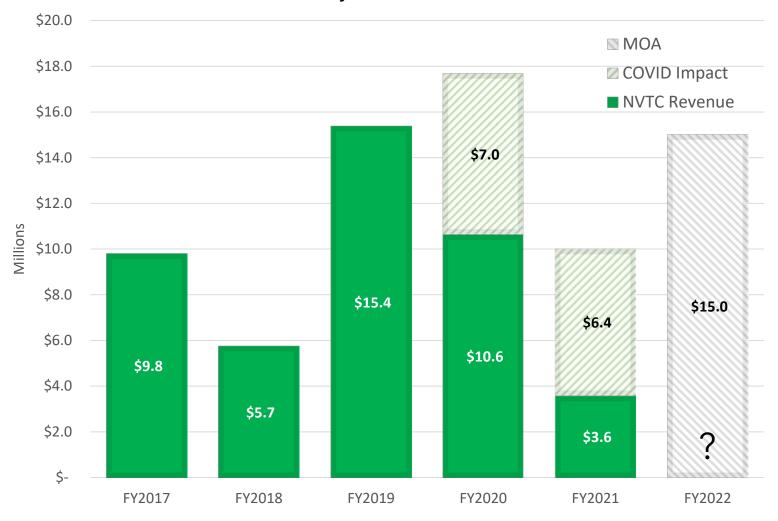



# **Commuter Choice I-66**

Commuter

Choice

Revenue by Fiscal Year








- Under a 68-year agreement with the Commonwealth, NVTC and PRTC receive a \$15 million escalating concessionaire payment from the I-395/95 tolling facility to fund a program of projects to benefit the users of the corridor
- The commissions have agreed NVTC will administer the program
- The initial payment was due at the start of tolling in the Fall of 2019, with annual payments on the anniversary date



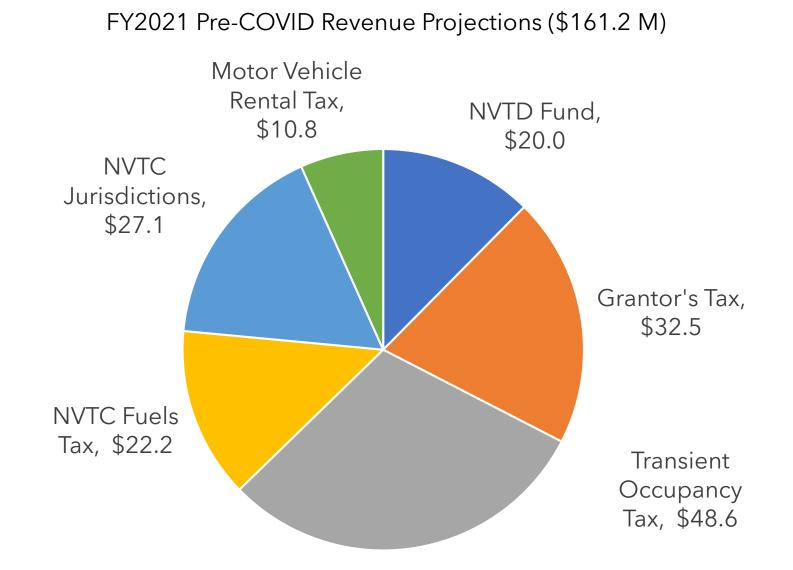
# NVTC General & Administrative Budget


- As required by the Code of Virginia, NVTC prepares an annual budget of its general and administrative activities to determine the member jurisdiction contributions
- The local contributions are made in two ways:
- Direct contribution payments from the localities
- Revenue taken off the top of state assistance received by NVTC as reimbursement of jurisdiction transit expenditures
- Other G&A funding sources include:
  - Commuter Choice revenue for the administration and marketing of the program
  - NVTC project grant revenue
  - Interest
  - Carryover of prior year surplus





### **DRPT WMATA Capital Fund**








## **DRPT WMATA PRIIA Match**

- As a condition of receiving \$150 million annually in federal funding under the Passenger Rail Investment and Improvement Act (PRIIA), Maryland, the District and Virginia each committed to provide a \$50 million annual match.
- DRPT has provided the match through transportation bond revenues, which will continue through FY2021
- Beginning in FY2022, the match will be off the top of DRPT revenues





## **DRPT WMATA PRIIA Match**


- As a condition of receiving \$150 million annually in federal funding under the Passenger Rail Investment and Improvement Act (PRIIA), Maryland, the District and Virginia each committed to provide a \$50 million annual match.
- DRPT has provided the match through transportation bond revenues, which will continue through FY2021
- Beginning in FY2022, the match will be off the top of DRPT revenues



# **4. Upcoming Commission Activities**

- Fall actions expected on the Commuter Choice Program, WMATA Annual Report, NVTC 3% Cap Working Group, NVTC Annual Legislative and Policy Agenda
- Legislative and Policy Committee is scheduled to September 10 at 4:00 pm
- Program Advisory Committee is scheduled to meet virtually on September 17 at 5:00 pm
- Immediately following that meeting, the WMATA Committee will meet virtually at 6:00 pm.
- The WMATA Committee will then meet again on October 29 at 6:00 pm.

#### Save the date for **NVTC-PRTC Joint Virtual Legislative Briefing** Monday December 7<sup>th</sup> at 8:30 am





# **5. Closed Session**

Chair Cristol will request a motion to move into Closed Session to discuss a personnel matter.



# NVTC's Executive Committee is in Closed Session.

For the listening public, if there is an interruption in the live feed, please go to NVTC's YouTube channel to connect to a new live feed.





KATIE CRISTOL NVTC CHAIR ARLINGTON COUNTY

# NVTC Executive Committee is back in Open Session.

Chair Cristol will request a motion to certify the Closed Session.